Ozarks International Raceway Race Director Notes v1 July 4-6, 2025





General Information						
Circuit: Ozarks International Raceway Total Turns: 19 Circuit Length: 3.970mi						
Sector 1 length: TBDSector 2 length: TBDSector 3 length: TBD						
Pit Lane length: TBD Transit time @60kph: TBD Box length: 30 ft.						
Control line: Start/Finish Line						
Circuit Notes						
Pit Lane Entry: 4 wheels to cross the solid perpendicular line (Exhibit A)						
Pit Lane Exit: 4 wheels to cross the solid perpendicular line (Exhibit B)						
Pit In Loop/Speed: Exhibit C Pit Out/Speed: Exhibit D						
Pre-Race, Formation Lap(s), Race Start						
# of Formation Laps: 1 No	• Retaking Positions after: 14	2x2 Formation: exitT18				
Race Start Notes:						
Start zone marked by orange/white s	sign DR on front straight fence (Exh	ibit E)				

Minute by Minute:

Open:Open:Open:Open:Open:Open:Open:Transit to Pit Lane (to boxes):2:40pm Close:Pre-Grid Close:6:45pm Close:Transit to Pit Lane (to boxes):Transit to Pit Lane:Transit to Pit Lane (to boxes):11:55am to Pit Lane (to boxes):Pre-Grid Close:2:15pr Close:Green Flag:2:50pmFormation lap:7:10pmGreen Flag:12:05pm Flag:Formation lap:2:40pr lap:	Miles Quali		Miles Race		Parnelli Quali		Miles Race	
to Pit Lane (to boxes):Close:Ito Pit Lane (to boxes):Close:IGreen Flag:2:50pm Pit Lane:7:05pm Pit Lane:7:05pm Pit Lane:IIIIIGreen lap:2:50pm Pit Lane:7:10pm lap:Green Flag:12:05pm Flag:Formation lap:2:40pt lap:		2:05pm		6:15pm		11:20am		1:45pm
boxes):Transit to Pit Lane:7:05pm Pit Lane:boxes):Transit to Pit Lane:2:35pr Pit Lane:Green Flag:2:50pm Iap:Formation Iap:7:10pm Pit Lane:Green Flag:12:05pm Flag:Formation Iap:2:35pr Pit Lane:2:35pr Pit Lane:	to Pit	2:40pm		6:45pm	to Pit	11:55am		2:15pm
Flag: Formation 7:10pm Flag: Formation 2:40pt Iap: Iap: Iap: Iap: Iap: Iap: Iap:	•			7:05pm				2:35pm
		2:50pm		7:10pm		12:05pm		2:40pm
Green 7:15pm Green 2:45pi Flag: Flag:			Green Flag:	7:15pm			Green Flag:	2:45pm

Race Neutralization

Safety Car Staging: DR at pit exit Safety Car Lights Out: T13

Restart Acceleration: T18

Miscellaneous Notes

• If driving, coaches must be properly licenced and are only permitted in test sessions (Thursday)

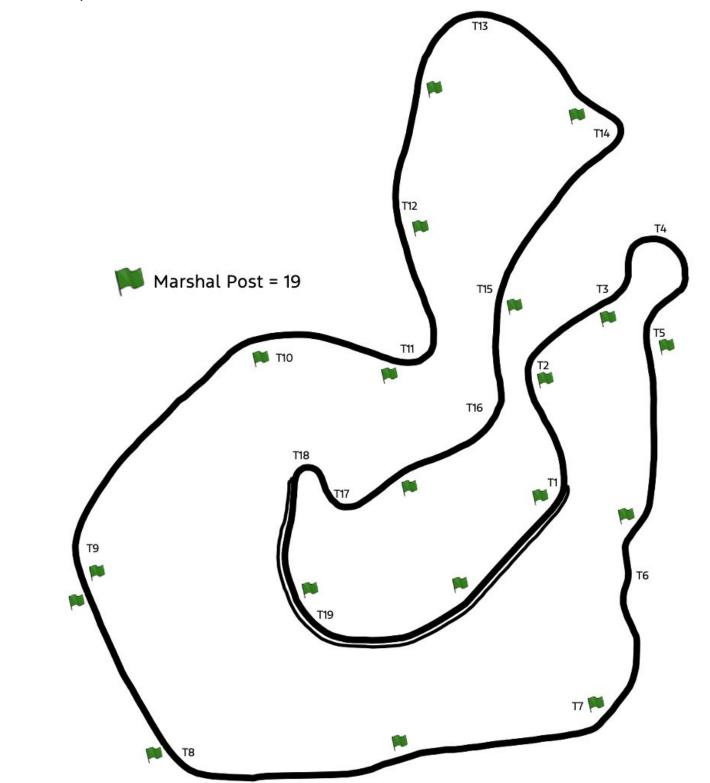
• No refueling in pit lane





Maps

Circuit Map



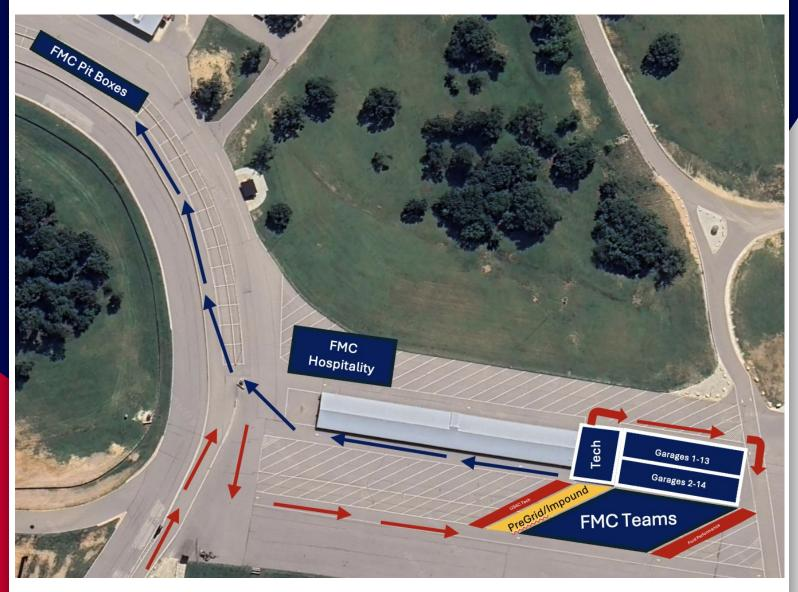




MUSTANG

Maps

Paddock Flow Map



• All cars will report to impound at the conclusion of qualifying sessions and races.



MUSTANG

Pit Lane Assignments

Pit Out					
Box #	Car #	Team	Class		
10					
9					
8	34	Off Leash Motorsports	DH		
7	58	Nick Smither Racing	DH Legends		
6	8	Capaldi Racing	DH		
5	98	Capaldi Racing	DH Legends		
4	23	Capaldi Racing	DH		
3	14	Capaldi Racing	DH Legends		
2	5	C Miller Racing	DH		
1	4	FCF Racing	DH Legends		
Center Cut					

- Pit boxes marked using tape and "USAC"
- Pit equipment may remain in the pit lane all weekend (cold side of the wall), be prepared to share space with other series.





MUSTANG

Exhibits

Exhibit A




Exhibit B



Exhibit C

Exhibit D

Exhibits to be confirmed and posted on site



MUSTANG

Exhibits

Exhibit E